





FEATURES

- Compact rugged design
- Stainless Steel and Brass Construction
- Panel mountable
- Quick On/Off service
- Straight and angle patterns available
- Sizes: 1/8" & 1/4"
- LET-LOK®, male and female NPT ends
- MAWP 300 psig (20 Bar) at 20°C (70°F)
- Temperature rating: -20°F to 200°F (-28°C to 93°C)
- Flow coefficient (Cv) 0.11 to 0.2
- Colored Nylon Handles

GENERAL

The H-1200 Series standard toggle valve is a compact design for normally closed and quick on/off service. Moving the handle 90 degrees upwards opens the valve to full flow and stops it firmly in the open position. Shifting the handle position downwards shuts off the valve by spring return. The PTFE soft seat at the tip of the stem provides a positive repetitive seal.

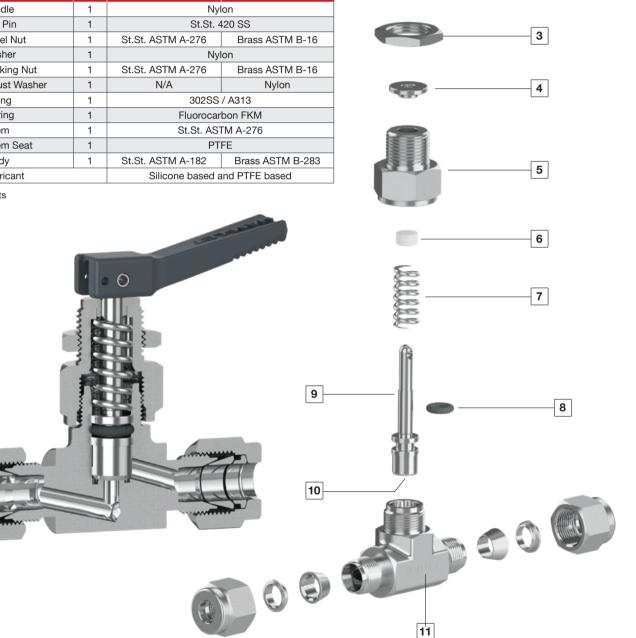
1

2

MATERIALS OF CONSTRUCTION

Item	Components	Qty.	Valve Body Material							
nem	Components	Qty.	316 St.St.	Brass						
1	Handle	1	Nylon							
2	Roll Pin	1	St.St. 420 SS							
3	Panel Nut	1	St.St. ASTM A-276	Brass ASTM B-16						
4	Washer	1	Nylon							
5	Packing Nut	1	St.St. ASTM A-276	Brass ASTM B-16						
6	Thrust Washer	1	N/A	Nylon						
7	Spring	1	302SS	/ A313						
8	*O-ring	1	Fluorocar	rbon FKM						
9	*Stem	1	St.St. ASTM A-276							
10	*Stem Seat	1	PTFE							
11	*Body	Body 1 St.St. ASTM A-182 Brass ASTM								
	Lubricant		Silicone based and PTFE based							

* Wetted parts



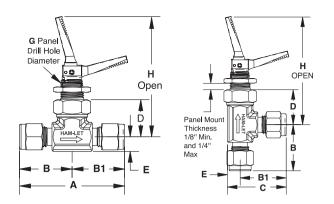
TESTING

All H-1200 Series designs have been tested and approved for burst and pressure. All valves are factory tested with Nitrogen pressure at 300 psig (20.7 bar) for shell, stem and across-the-seat leak detection. Each valve is tested for leak tight performance.

CLEANING & PACKAGING

Every H-1200 series needle valve is cleaned in accordance with Standard Cleaning and Packaging (procedure 8184). Oxygen Clean & Lubricant Free Cleaning and Packaging, in accordance with Special Cleaning and Packaging (procedure 8185), is available as an option.

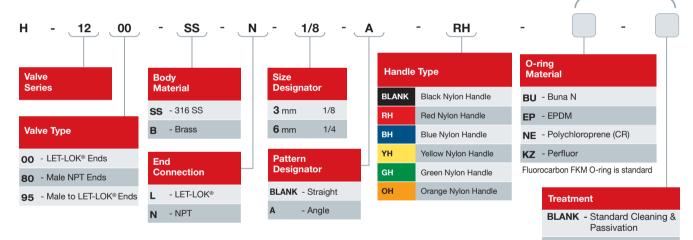
STANDARD CONFIGURATION DIMENSIONS



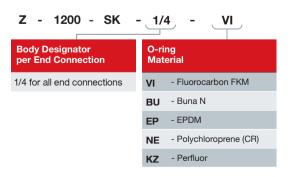
End connection		Cv	Orifice		А		В		B1		С		D		E		G		H (Open)	
Туре	Size		mm	in	mm	in	mm	in	mm	in	mm	in	mm	in	mm	in	mm	in	mm	in
Female NPT	1/8	0.20	3.28	0.13	41.2	1.66	20.6	0.81	20.6	0.81	N/A	N/A	21.8	0.85	7.95	0.31	13.5	0.53	65.5	
Male NPT	1/8	0.11	2.50	0.10	43.7	1.72	21.8	0.86	21.9	0.86	29.7	1.17								
Male NPT	1/4	0.20	3.28	0.13	49.8	1.96	24.9	0.98	24.9	0.98	32.8	1.29								0.57
Let-Lok®	1/8	0.11	2.30	0.09	49.8	1.96	24.9	0.98	24.9	0.98	32.8	1.29								2.57
Let-Lok®	1/4	0.20	3.28	0.13	57.4	2.26	28.7	1.13	28.7	1.13	36.5	1.44								
Male to Let-Lok®	1/4	0.20	3.28	0.13	53.6	2.11	24.9	0.98	28.7	1.13	32.8	1.29								

Dimensions are for reference only and are subject to change without notice.

H-1200 SERIES ORDERING INFORMATION



HANDLE KIT



H-1200 | 2020_Rev00

HANDLE KIT

Body Designator

per End Connection

Z - 1200 - HK - 1/4

1/4 - S

oc

LF

SF

1/4 for all end connections



- Oxygen Clean

- Lubricant Free

- Silicone Free

OPTIONAL



